Analysis Report

Savage Enterprises

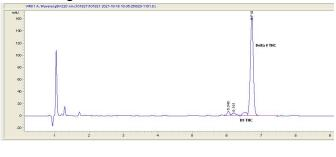
Sample 240-101821-194

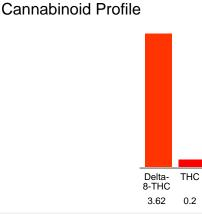
Chill

Sample Submitted: 10-18-2021; Report Date: 10-19-2021 Sample Density: 940 mg/ml; Sample Unit Size: 28.40 g

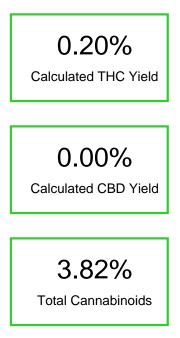
Chill Tincture

Chromatogram





Cannabinoid Profile by HPLC



Cannabinoid	% wt	mg/ml	mg/unit
Delta-8-THC	3.62	34.03	1028.08
THC	0.2	1.88	56.8
Total Cannabinoids	3.82	35.9	1084.9
Calculated THC Yield	0.20	1.88	56.80
Calculated CBD Yield	0.00	0.00	0.00
Calculated Maximum THC Yield = THC + 0.877 * THCA			

Calculated Maximum CBD Yield = CBD + 0.877 * CBDA

Marin Analytics, LLC 250 Bel Marin Keys Blvd, Suite D4 Novato, CA 94949

415-936-6477 / sarabiancalana1@gmail.com

Sma Biomcal

Sara Bianacalana Chief Scientist

This sample has been tested by Marin Analytics, LLC using valid testing methodologies and a quality system. Values reported relate only to the sample tested. Marin Analytics, LLC makes no claims as to the efficacy, safety or other risks associated with any detected or non-detected levels of any compounds reported herein. This Certificate shall not be reproduced except in full, without the written approval of Marin Analytics, LLC.